HIV Testing Rates in VA 2009-2011

James Halloran, Caitlin Pedati, David Ross, and Maggie Czarnogorski Office of Public Health Department of Veterans Affairs

Presenter: Maggie Czarnogorski, MD Deputy Director, HIV, Hepatitis, and Public Health Pathogen Program



HIV testing in VA

- Historically, HIV testing has been restricted in VA by Section 124 of Public Law 100-322
 - Prohibited widespread HIV testing in VA
 - Required <u>written</u> informed consent for HIV testing and scripted preand post-test counseling
- Historically, testing rates have been low in VA
 - As of 2009, <10% of Veterans in VA care had ever tested for HIV
 - Over 50% of HIV patients in VA had AIDS at time of diagnosis



VA HIV Testing Policy Changes August 17, 2009

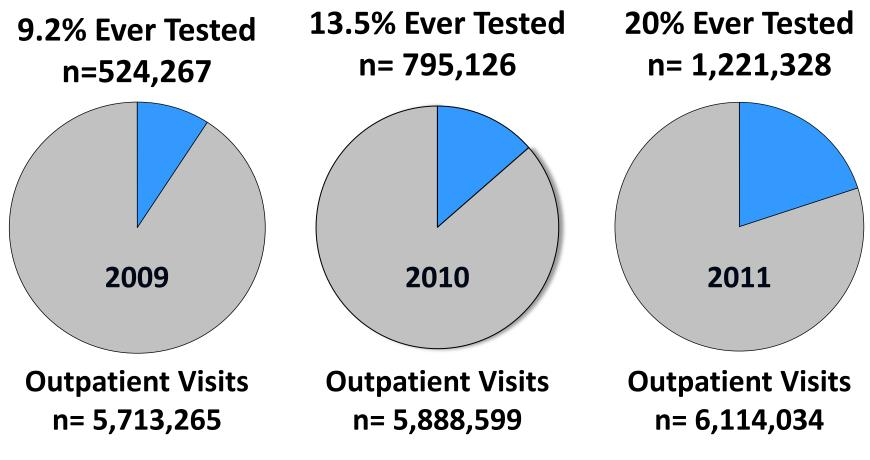
- VA National HIV Testing Policy revised
 - After Section 124 repealed, VA was able to revise policy to promote widespread routine HIV testing
 - Routinely offer HIV testing to all Veterans
 - Eliminate written informed consent and prescribed pre- and post-test counseling
 - Verbal consent still required and must be documented in medical record
 - Written educational materials about HIV testing must be provided to patients

VHA Informed Consent Handbook 1004.01: August 17th, 2009

VHA Directive 2009-036, August 17, 2009

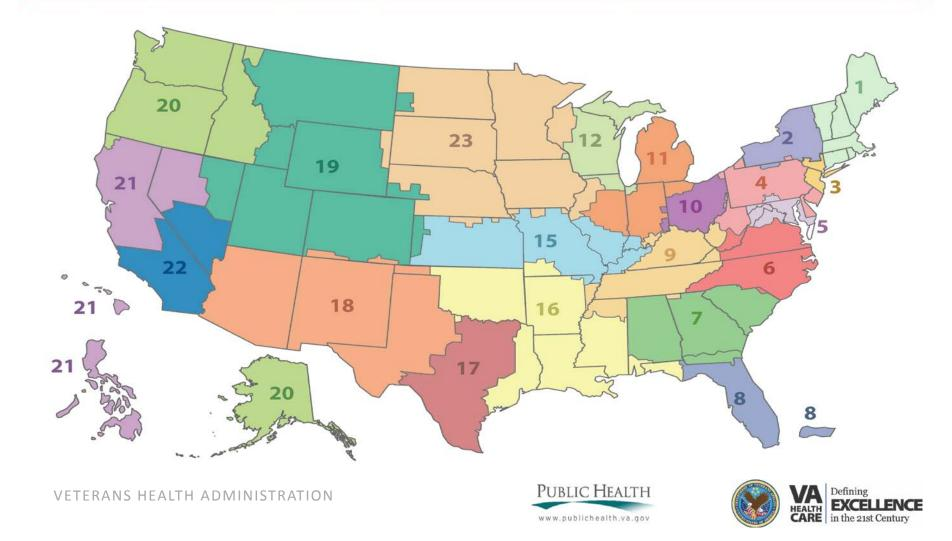


Veterans Ever Tested for HIV by Year 2009-2011

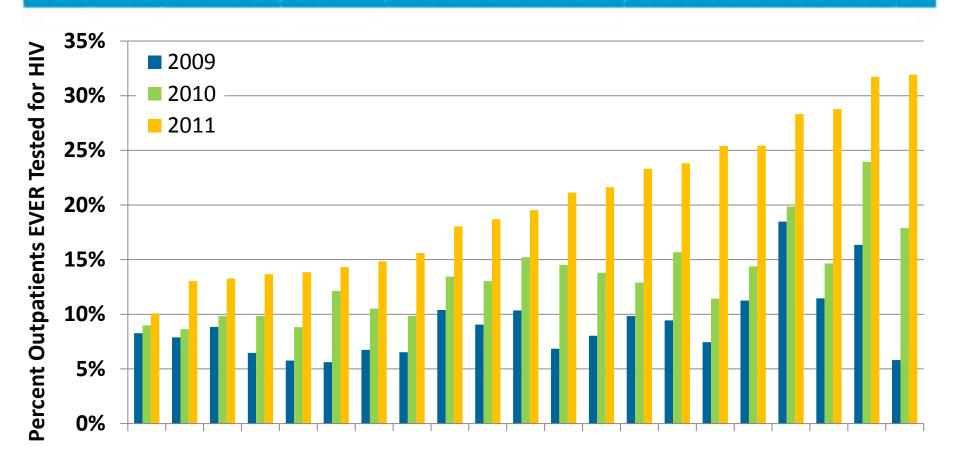




Veterans Integrated Service Networks (VISNs)

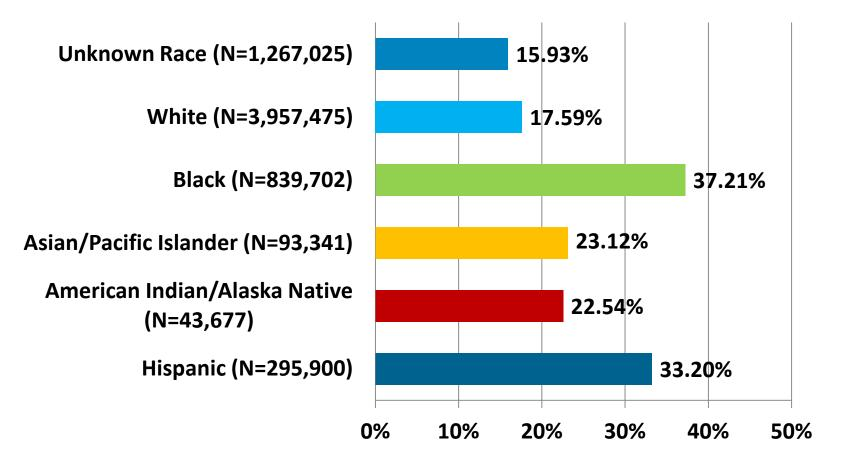


Percent of Veterans EVER Tested for HIV, by VISN: 2009, 2010, 2011



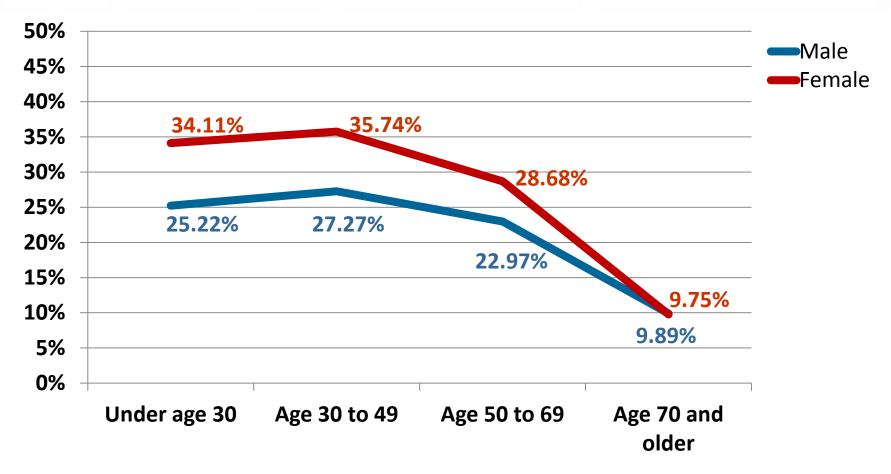


Percentage EVER Tested by Race/Ethnicity – CY2011



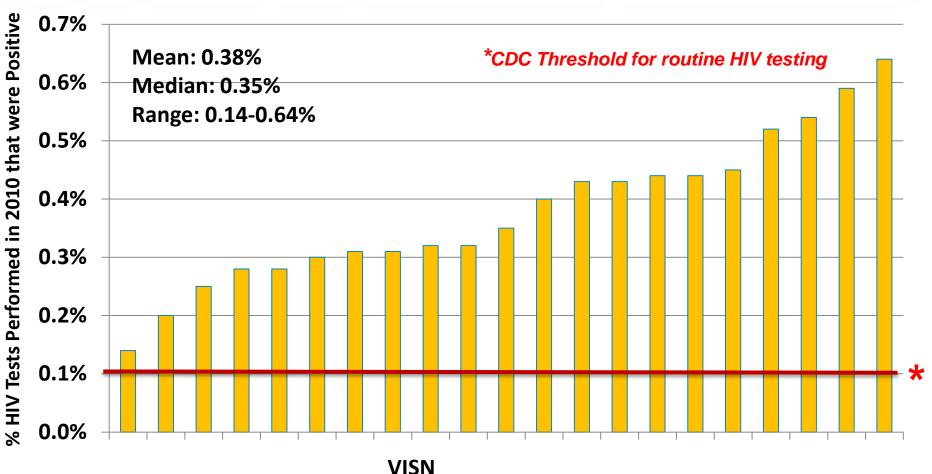


Percentage EVER Tested by Age and Gender – CY2011





Percentage of HIV Positive Tests in CY 2011, by VISN



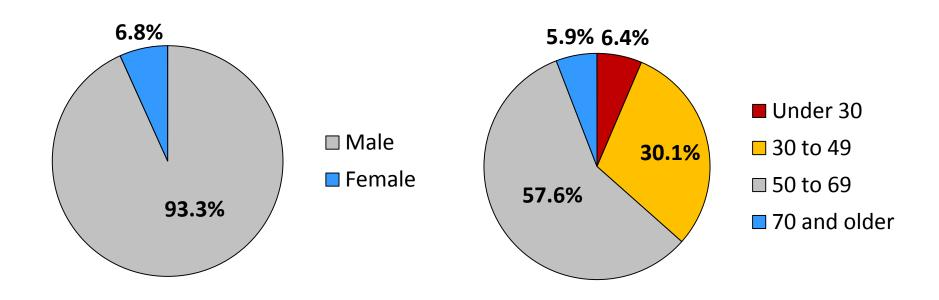
VETERANS HEALTH ADMINISTRATION



Gender and Age of Veterans with HIV Positive Test Results in CY 2011 (n= 2,149)

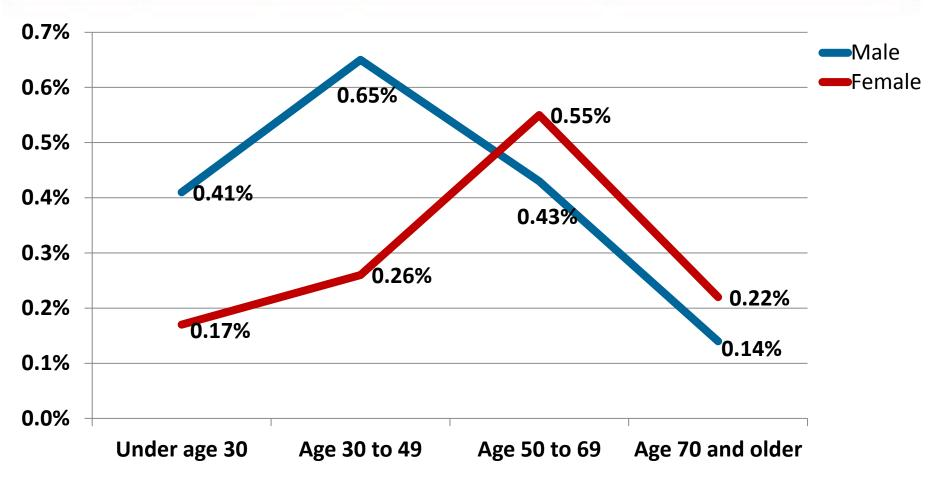
Gender

Age



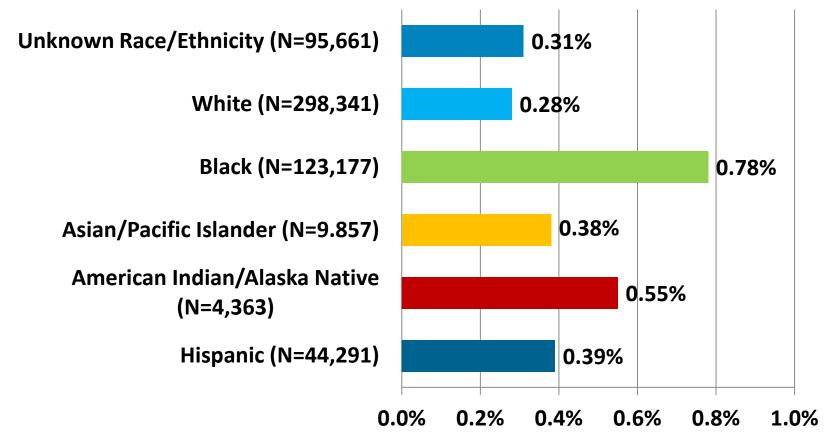


HIV Seropositivity in CY 2011 by Age and Gender





HIV Seropositivity in CY 2011 by Race/Ethnicity





VA National HIV Testing Data for 2009, 2010 and 2011

Variable	2009	2010	2011
Number of Veterans with an outpatient visit in CY	5, 713, 265	5, 888 <i>,</i> 599	6, 114, 034
Number and % of Veterans with an outpatient visit ever tested for HIV	524 <i>,</i> 267 (9.2%)	795 <i>,</i> 126 (13.5%)	1,221,328 (20.0%)
Number of Veterans with HIV tests performed in CY	142, 345	341, 414	523,361
Number of Veterans with HIV positive tests in CY	1,739	2,233	2,149
Seropositivity rate of Veterans tested in CY	1.2%	0.7%	0.41%

Abbreviations: CY= calendar year; HIV = human immunodeficiency virus



Conclusions

- The percentage of Veterans ever tested for HIV more than doubled in two years
- Every VISN had increases in HIV testing rates from 2009-2011
- Policy change, clinical reminders, grant support, and social marketing had large cumulative impact on increases in HIV testing rates
- In 2011, all VISNs and demographic groups had an HIV seropositivity rate above the CDC threshold (>0.1%) for routine HIV testing

Office of Public Health www.hiv.va.gov

Home Veteran Serv	ices Besiness About VA. Hedia Room Locations Contact Us	Related Links	Home
VA NATIONAL HIV/	AIDS WEBSITE		VA NATI
IV/ADS Home or Veterans and the Public	VA Clinical Public Health Programs	BEARCH ING WEBSITE	HIV/AIDS Ho For Veterans
or Health Care Prioridans utilizations and Products Hb Resources	HIV/AIDS	Q BO	For Health C - Policies an - Provider E
anat Us	HEIV Meds Quarterby, Winter 2012- 2022 Brief updates and analysis of new findings related to common therapies used by HeV	Eners Des belle	- Clinical Ca - Browse by - Manuals Publication Web Resour About Us
	1 2 3 Servingerts	For Context Updates Email Address Suborite	
	INTER INTER	CARE Defining EXCELLENCE In the The Contery	
	ANATTONAL HIVAIDS STRATEOY WING CHEMIC Health Matters		



